## Sauti za Wananchi







## What's going on in our schools?

Citizens reflect on the state of education

## **Source of Data**

Sauti za Wananchi – Mobile Phone Survey (Round 17)

Date: April – May 2014

Households -1,442



#### Fact 1: Basic data

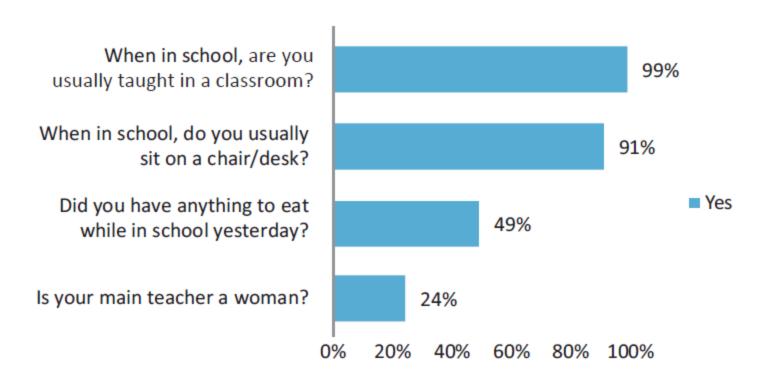
In **86%** of Tanzanian households at least one of the children attends a primary school.

In **95%** of these households at least one child attends a government school.

In school....

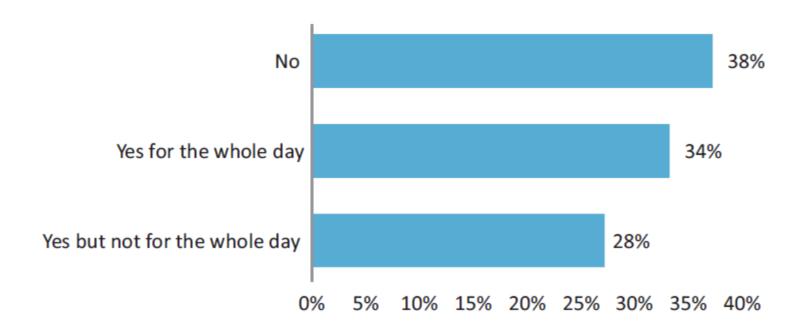
# Fact 2: Nearly all students sit in classrooms and on benches

Figure 1: School conditions – student interviews



#### Fact 3: Teachers often not in class

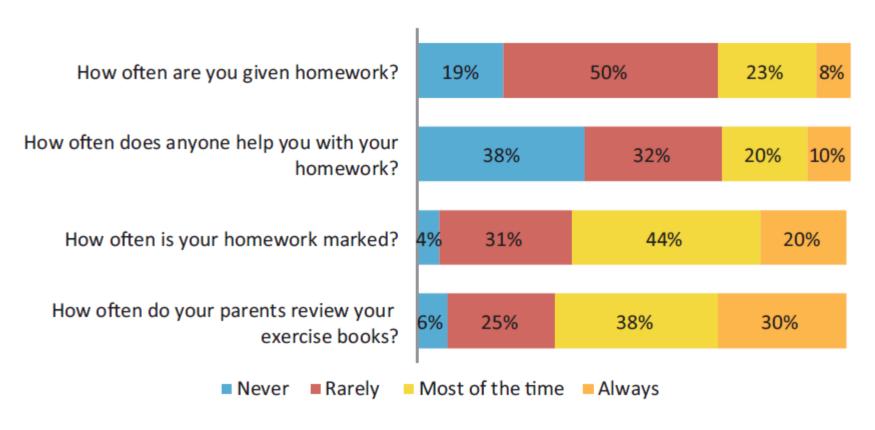
Figure 2: Was your main teacher in class yesterday?



At home....

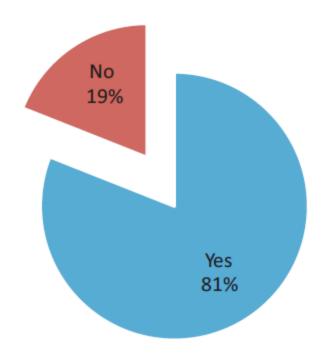
#### Fact 4: Homework is rare in primary schools

Figure 3: Homework



### Fact 5: Most families receive report cards

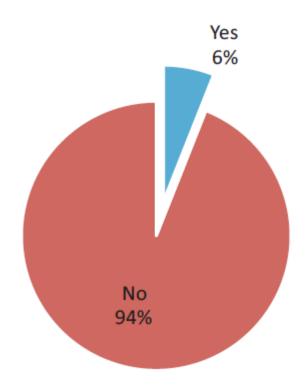
Figure 4: Has your family received a performance review report card in the last six months?



Are they learning?

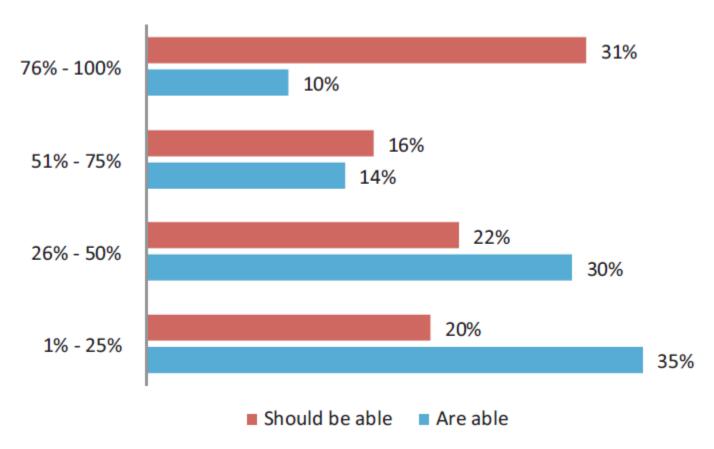
### Fact 6: Dismissal in primary school is remarkably rare

Figure 5: Does your household have a child aged between 6 and 16 years who has dropped out of primary school in the last year?



# Fact 7: A majority have low (and correct) expectations about learning levels

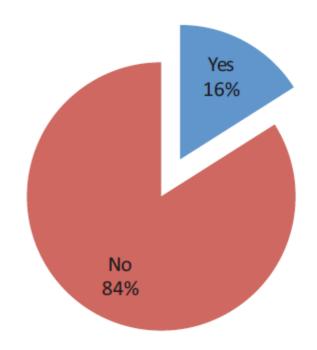
Figure 6: When thinking about all Tanzanian children who have recently completed Standard 2, what percentage do you think *are actually able* to read and understand a Standard 2 story and do a Standard 2 math problem? What percentage *should be able* to do this?



Policy awareness

#### Fact 8: 16% are aware of Big Results Now

Figure 7: Are you aware that early last year the Government of Tanzania launched a new initiative, Big Results Now (BRN)?



Asante Sana!